



1 MM PITCH

KEEP YOUR CONNECTION SIMPLE

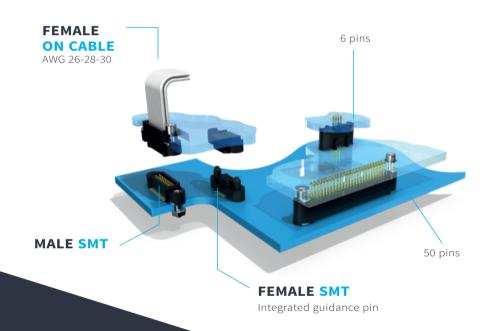


Do you need a solution to solve your most demanding space constraints issues? Check out the capabilities offered by our new, AMM, 1.00 mm pitch connector. The highly reliable AMM series offers five standard layouts that are stocked and available in just a few days: 06, 10, 20, 34, or 50 contacts distributed over 2 rows.

Lightweight and secure with ingenious features like the integrated guidance pin for stacking purposes, the AMM range keeps your interconnect solution simple and efficient.

• MOO: 1

- Tape&Reel packaging
- 2D and 3D available on nicomatic.com
- Easy custom on request



EASY CUSTOM

ANY OTHER PIN NUMBER CONNECTORS W/O MOUNTING EARS HARNESS PARTICULAR SPECS available on request

MATERIAL

- HOUSING: LCP
- MALE CONTACTS: COPPER ALLOY, AU 0.15 TO 0.4μ MAX
- FEMALE CONTACTS: SLOTTED CONTACT WITH 4 CONTACT POINTS, COPPER ZINC ALLOY, AU 0.15 TO 0.4 μ MAX
- HARDWARE: STAINLESS STEEL 316L

$\rightarrow SPFCIFICATIONS$



06-10-20-34-50



VIBRATION SEVERITY 15G SHOCK 100G



GLASS FIBER COMPOSITE

MECHANICAL OPERATIONS

UP TO 1000 CYCLES



TEMPERATURE CYCLING





CIVIL



→ TARGET MARKETS



HARSH





WITHSTANDING VOLTAGE @SEA LEVEL 600 V RMS



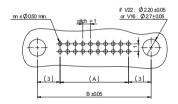
DEFENCE

AMM | Part numbering & Overall dimensions

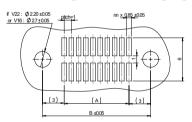
→ STRAIGHT ON PCB

Series	Gender	LF contact type	LF contact nbr	Fixing	Visual	Mating part (fixing)
	1 Male	Y Straigth Thru hole or T Straigth SMT	06-10-20-34-50	V22 Straight jackpost	1	V16
				V16 Captive screw	Ko	V22
				VXX No fixing		R
	2 Female	Y Straigth Thru hole or T Straigth SMT	06-10-20-34-50	V22 Straight jackpost	100	V16
A22				V16 Captive screw	Ko	V22
				R Racking		VXX
				VXX No fixing		

→ THRU HOLE PCB LAYOUT



→ SMT PCB LAYOUT



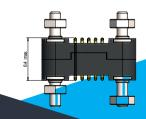
$\rightarrow PRF-WIRFD$

Series	Gender	Signal wire	Color	Shape & Potting	LF contact nbr	Fixing	Config	Cable Length (mm)
HA22	2 Female	H AWG 28	6 Blue	Q with backpotting	06-10-20-34-50	V16 Jacksrew	F Fly lead	0150 0300 0450

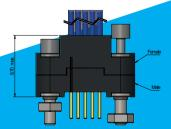
Please consult us for AWG 26 or 30 and for any other length, color or harness requirement

→ OVERALL DIMENSIONS





ale and female	Male on PC
aight SMT on PCB	And female on c



Dimension table							
LF contact number	6	10	20	34	50		
A = Distance between pins (mm)	2.00	4.00	9.00	16.00	24.00		
B = Distance between fixings (mm)	8.00	10.00	15.00	22.00	30.00		
C = Total length (mm)	12.00	14.00	19.00	26.00	34.00		

HEADQUARTER

SUBSIDIARIES

UNITED KINGDOM

T: +44 (0) 11 83 80 10 33 uk@nicomatic.com

T: +90 (0) 312 504 37 29 turkey@nicomatic.com

SINGAPORE

CAREER

COME & JOIN US

READY TO JOIN OUR TEAM?











