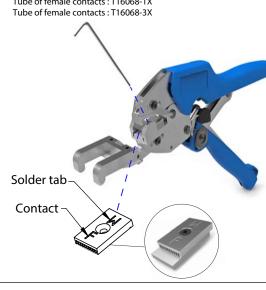
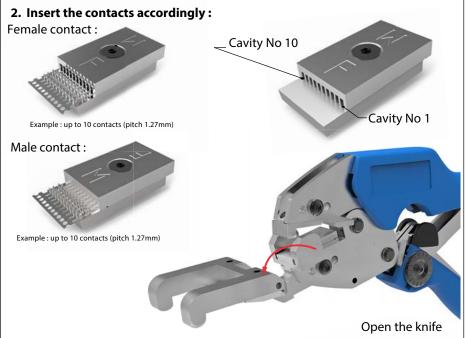
1. Configuration

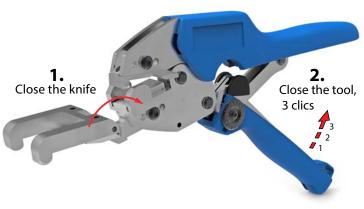
contact packagings : Tube of male contacts : T16069-1X

Tube of male contacts: T16069-3X
Tube of female contacts: T16068-1X
Tube of female contacts: T16068-3X



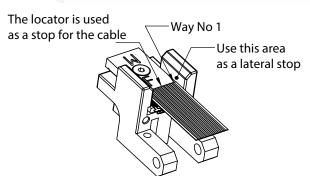


3. Prepare the tool before crimping




4. Place the item to be crimped in the tool (FFC)

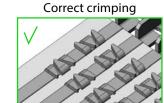





5. Crimp



6. Visual



The staples must cross the cable and must lie flat on the conductors





CAUTION VORSICHT ATTENTION

ATTENZIONE ATENCIÓN

VOORZICHTIG

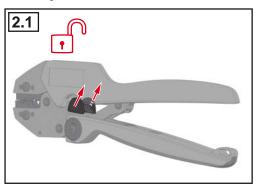
OBSERVER ΠΡΟΣΟΧΗ CUIDADO

Use safety Glasses to Avoid Eye Injury
Benutzen Sie eine Sicherheitsbrille um Ihre Augen zu schützen
Utiliser des Innettse des schurité pour deviter une blessure aux yeux
Usare gli occhiali di sicurezza per evitare il rischio di ferite agli occhi
Se deben usar grafas de protección para evitariesiones de la vista
Draag ter voorkoming van oogletsei een veiligifieridsbril
Använd skyddsglasögon för att undvika ögonskador
Χρησιμοποιείτε προστατευτικό γυαλό γία να μην τραγματίσετε τα μάτια σας
Utilize όσιουs de protecçõo para evitar lesões nos olhos

Operating instructions Bedienungsanleitung Mode d'emploi Istruzioni per l'uso Instrucciones de empleo Gebruiksaanwijzing Bruksanvisning Χειρισμός Utilização

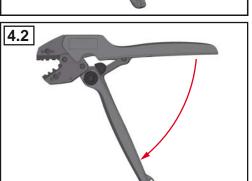
4.1

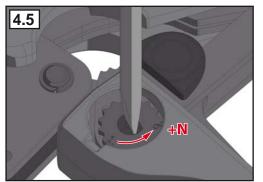
±Ν

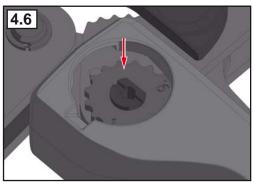














CAUTION ATTENZIONE OBSERVER VORSICHT ATENCIÓN ΠΡΟΣΟΧΗ ATTENTION **VOORZICHTIG** CUIDADO



Use safety Glasses to Avoid Eye Injury Benutzen Sie eine Sicherheitsbrille um Ihre Augen zu schützen Utiliser des lunettes de sécurité pour éviter une blessure aux yeux Usare gli occhiali di sicurezza per evitare il rischio di ferite agli occhi Se deben usar grafas de protección para evitarlesiones de la vista Draag ter voorkoming van oogletsei een veiiligheidsbril Använd skyddsglasögon för att undvika ögonskador Χρησιμοποιείτε προστατευτικά γυαλιά για να μην τρανματίσετε τα μάτια σας Utilize óculos de protecção para evitar lesões nos olhos

